

# e-Treasury/Web-Link Migration Analysis Statements Comparison

**User Options & Report Differences** 

July 10, 2023





# **Table of Contents**

Overview	3
Analysis Statements	3
e-Treasury: Account Analysis Statements	4
e-Treasury Analysis Statement Sample	ε




#### **Overview**

To facilitate the migration of Webster clients to e-Treasury, this document details differences between Web-Link's Analysis Statements and e-Treasury's Analysis Statements – Combined Family/Child and Analysis Statements – Stand Alone.

## **Analysis Statements**

This feature displays your Account Statements in PDF format, based on selected criteria.

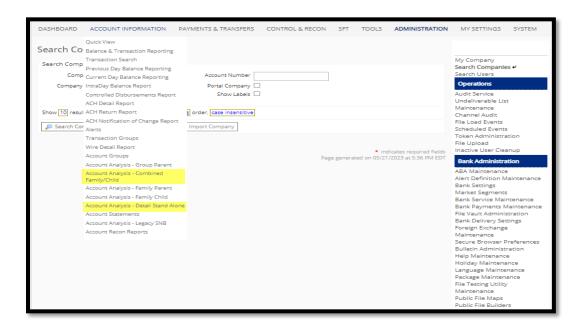
Web-Link's Analysis Statements is the equivalent of e-Treasury's **Analysis Statements – Combined Family/Child** and **Analysis Statements – Stand Alone**.





#### e-Treasury: Account Analysis Statements

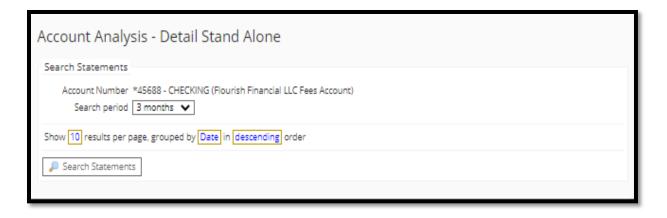
Monthly Account Analysis Statements are available via e-Treasury on the 19th business day of the month. You can access these statements by going to **Account Information** and choosing **Account Analysis – Combined family/Child** (Default for most Web-Link Customers) or choosing **Account Analysis – Detail Stand Alone** (for a single account).



Select the Account Number and Search Period and click Search Statements.

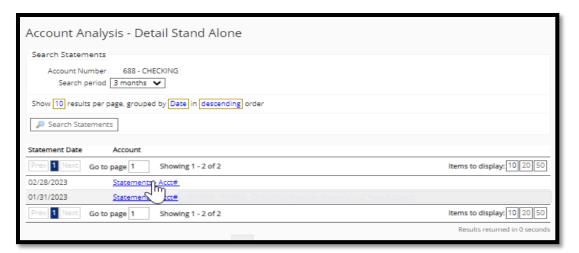







Click on the Statements link to view in PDF format.







### e-Treasury Analysis Statement Sample







Webster Bank, N.A. Webster, Webster Bank, the Webster Bank logo, and the W symbol are trademarks of Webster Financial Corporation and registered in the U.S. Patent and Trademark Office. © 2023 Webster Financial Corporation. All Rights Reserved.